Week A	Week B
Lesson 1: Read book. Discuss words that the students may not be familiar with. Talk about how some of the animals moved in the story. Get some students to recount the story orally. Ask students to tell you about other animals and how they move. Students write a sentence or story about an animal or creature they like.	Lesson 6: Read book placing post it notes on random words. Students predict the missing words as it is being read. Complete cloze passage worksheet.
Tell us how it moves and why. Lesson 2: Read book. Discuss sentences making sense. Look at how sentences are structured. Complete word sequencing worksheet.	Lesson 7: Read book. Write a class example of two animals that are not in the book. Eg. This butterfly can fly. Big wings help the butterfly to glide gracefully into the tree tops. Complete Write a book about animals and their movements worksheet
Lesson 3: Read book. Cover some of the NOUNS and VERBS with post it notes so the students have to guess the word from the context. Complete Matching Nouns and Verbs worksheet.	Lesson 8: Read Book. Look at the beginnings and the endings of sentences. Start a sentence, get students to finish it. Ask some students to start a sentence (orally) and another student gets to finish the sentence (orally). Complete beginnings and endings worksheet.
Lesson 4: Read book. Discuss what each animal looks like; how it moves; what it uses and possibly why. Look at how a description is written. Write a description of one of the animals provided on the worksheet OR	Lesson 9: Read Book. Talk about what it would be like to be an animal. Write about If I was a for a day.
draw your own animal and write a description of it.	Eg. Dog, cat, bee, bird, fish, elephant, liger, pony.
Lesson 5: Read book. Teacher stops at various spots so students can read/recall the text. Complete sentence sequencing worksheet.	Lesson 10: Read book. Ask questions about the book. Get some students to ask the class some questions. Complete <i>comprehension worksheet</i> .



By Brenda Parkes

Cut and paste the words into the correct order to make a sentence that makes sense.

can	This	bee	fly.
the	and	Little	bee
in	wings	of	•
out	fly	help	flowers

Word Sequencing – 1

Word Sequencing – 2

By Brenda Parkes



Cut and paste the words into the correct order to make a sentence that makes sense.

Strong	help	hop	•
This	i†	hop	legs
long	a	kangaroo	•
can	way	back	





By Brenda Parkes

Match the NOUNS and VERBS by using matching colours to colour with. Then cut and paste them into your book by placing each noun next to the verb that matches it from the story.

fish	run
bee	hop
kangaroo	swim
frog	fly
Bird (emu)	climb

Write your own VERBS (actions) to match these ones.

dog	
monkey	
snake	
rabbit	





Matching Nouns & Verbs – 2

By Brenda Parkes

Match the NOUNS and VERBS by writing (or pasting) the correct word in the space provided. Then cut and paste them into your book.

emu	
frog	
monkey	
fish	
kangaroo	

hop s	swim	run	swing	hop	& climb
-------	------	-----	-------	-----	---------

Write your own NOUNS or VERBS to match these ones.

horse	
snake	
bat	
rabbit	


swims
hops
climb
fly



By Brenda Parkes



Choose one of these animals and write a description of it. Describe how it looks; how it moves and why it moves this way.






By Brenda Parkes



raw an animals escribe how it l	and write a desco	cription of it. es and why it m	noves this way.	



By Brenda Parkes



Cut and paste the sentences into the correct order to make sense.

Big wings help the bird fly across the sea.

This bee can fly.

This bird can fly.

Little wings help the bee fly in and out of flowers.







By Brenda Parkes

Cut and paste the sentences into the correct order to make sense.

This cheetah can run.

Strong back legs help it hop a long way.

This bird can run.

Four legs help it run very fast.

This kangaroo can hop.

Two long legs help the bird run fast.

Strong back legs help a frog hop, climb and swim.

This frog can hop.





By Brenda Parkes

Write in the	missing	words.
--------------	---------	--------

This bee can Lit	tle wings help the _	fly in
and out of flowers. This k	oird fly. Big wi	ngs help the
fly across the se	ea. This bird can	Two long
legs help the bird run	This	can run.
Four legs help it run	fast.	

bee	bird	can	very
cheetah	run	fly	fast





By Brenda Parkes

Write in the missing words

This bee can fly. Little	$\underline{}$ help the bee fly in	and out of	This bird
can fly. Big wings help the	fly across the se	a. This bird can	. Two long legs
help the bird run	This cheetah can run.	legs help it ru	un fast.
This kangaroo can	Strong back	help it hop a long way	y. This frog can
hop. Strong back legs help	a hop,	and swim. Who els	e can swim?
This fish uses its tail and fins	to swim. This manatee us	es its to s	swim in the sea.
Animals move in so many v	V		

Use these words to help you fill in the missing words.

hop	wings	legs	fast
bird	flippers	climb	run
frog	Four	flowers	very

For an extra challenge, fold the words under and try to work out the missing words yourself.





By Brenda Parkes

Write a book about animals and their movements. Draw a picture to go with each animal.

(Each student might need several copies of this page, depending on how much they write.)

Illustrate one of your sentences:
Illustrate one of your sentences:





By Brenda Parkes

Write a book about animals and their movements. Draw a picture to go with each animal.

(Each student might need several copies of this page, depending on how much they write.)

Illustrate one of your sentences:
Illustrate one of your sentences:

Match the beginning of the sentence with the end by using matching colours to colour with.

Little wings help the bee	hop a long way.
Strong back legs help a frog	fly across the sea.
This fish uses its tail	And fins to swim.
Big wings help the bird	fly in and out of flowers.
Strong back legs help it	Hop, climb and swim.

Write your own beginning and endings for these sentences.

The dentist	
	is what I need to get.
We need to find	
	on my bedside table.

I	Illustrate one of your sentences:
ı	
I	
I	
I	
I	
I	
I	
I	





Beginnings and endings – 2

This fish uses its tail

By Brenda Parkes

Match the beginning of the sentence with the end by writing the correct ending.

	People mov	/e					
	How many way	s can					
	Animals move	e in					
	Little wings help	o the					
Be	e fly in and out of flowers	so many w	ays. ar	nd fir	ns to swim.	You move around	in many ways too.
Wr	ite your own beginning and er	ndings for the	se senten	ices:		1	<u> </u>
	The police man						
					is what I need to get.		
	We need to find						
					in my to	p drawer.	
	They all began to	o dance)				
					up reall	y high.	
	They looked ago	ıin					
	Illustrate one of your sentences:						





By Brenda Parkes

If I was a	for a day.

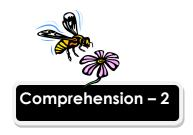


By Brenda Parkes

Answer the following questions.

- Who has strong back legs?
- 2. Where was the bird flying?
- 3. What animal ran fast on four legs?
- 4. What animal (reptile) in the book was not written about?
- 5. What did the been fly into?

cheetah	snake	kangaroo	flower	Over the
				ocean



By Brenda Parkes

Answer the following questions.

Which animal was able to climb and swim? Which animal was described as moving on the ground? How many baby swans were there? What number was on the shirt of the goal shooter? How many children are on the last page? Name two creatures in the book that can swim? What colour flower did the bee fly into? What was the snake sliding on?